DOI: https://doi.org/10.35560/jcofarts100/277-304

استخدام الخط العربي لإلهام تصاميم الخط العربي الحديث

ربا حسن أبو حسنة¹

مجلة الأكاديمي-العدد 100-السنة 2021 (Print) 1819-5229 2021-100 مجلة الأكاديمي-العدد 100-2021 (2021/6/15 تاريخ استلام البحث 11/10/1500 , تاريخ استلام البحث 2021/6/15 , تاريخ استلام البحث 2020/11/10 ,



This work is licensed under a Creative Commons Attribution 4.0 International License

ملخص

يعتبر الخط العربي من أعظم انجازات الفن الإسلامي، حيث يعد الشكل البصري للخط العربي هو الوسيلة الأساسية لتقديم الأفكار والرسائل للتواصل التعبيري في الخطوط العربية.

فقد كان لظهور التقنيات الرقمية أثر واضح في تطوير خطوط عربية رقمية؛ ولكن انطلاقاً من رؤية المملكة العربية السعودية 2030 و الاهتمام الملحوظ بالتصاميم والتطور المترايد في حاجة السوق والصناعات السعودية، فإن الخطوط الرقمية التقليدية المتوفرة غير كافية من حيث العدد والجودة لتلبية المتطلبات التصميمية الحالية في الصناعة السعودية وعليه هناك حاجة لتطوير تصاميم خطوط عربية تتماشى مع متطلبات العصر. لذلك ركزت الدراسة الحالية على الخطوات التي يتبعها المصممين الجرافيكين لإنشاء تصميمات حروف عربية رقمية حديثة مستوحاة من الخط العربي وذلك للوصول إلى مجموعة من الإرشادات للمصممين لتطوير تصميمات حروف عربية حديثة مستوحاة من الخط العربي.

وقد اعتمدت الدراسة منهجًا تجر بيًّا ووصفيًا مختلطًا. تم فها تحليل المعايير التالية للخطوط محل الدراسة:

1 (تفاصيل حول المصمم. 2) مصدر إلهام الخط؛ 3) نمط الخط؛ و 4) الاستخدامات والخطوط التي تمت دراستها هي:

(1 خط الهدهد. 2) خط الثريا. 3) خط جربتا العربي؛ 4) خط Fedra العربي؛

5) خط مشمش ؛ 6) خط المزخرف. 7) العربية @ Cooper ؛ 8) الكتابة بخط اليد العربية. 9) جود فونت. 10) ديدوت العربية.

الكلمات المفتاحية الخط العربي، الطباعة، الخطوط، تصميم الخطوط، الخط العربي الحديث، الفن الإسلامي

¹ أستاذ مشارك - التصميم الجرافيكي والوسائط الرقمية- كلية جدة العالمية-جدة- المملكة العربية السعودية، rhabuhasna@gmail.com .



DOI: https://doi.org/10.35560/jcofarts100/277-304

The Utilization of Arabic Calligraphy to Inspire Modern Arabic Type Designs

Ruba Hassan Abu Hasna¹



This work is licensed under a Creative Commons Attribution 4.0 International License

Abstract

Arabic calligraphy is one of the greatest achievements of Islamic art. The visual form of Arabic calligraphy is the primary means of presenting ideas and messages for expressive communication in Arabic typefaces. Emerging computer technology with calligraphy is essential for effective visual designs; however, traditional typefaces are insufficient in number and quality to fulfill the requirements of the current Saudi industry. Thus, this research investigates the processes followed by graphic designers to create modern Arabic type designs inspired by Arabic calligraphy, and presents the characteristics of Arabic calligraphy. The research implemented a mixed experimental and descriptive method, exploring 10 typefaces designed by professional graphic designers; 1) Hudhud font; 2) Thuraya font; 3) Greta Arabic font; 4) Fedra Arabic font; 5) Mishmish font; 6) Muzakhraf font; 7) Arabic@Cooper; 8) Arabic Handwritten; 9) Jude font; 10) Arabic Didot. The font analysis includes the criteria: 1) details about the designer; 2) the font inspiration; 3) the font style; and 4) uses. As a result, the research presents a set of guidelines for the designers to develop modern Arabic type designs inspired by Arabic calligraphy.

Keywords: Arabic calligraphy, typography, modern Arabic type, typeface.

¹ Associate Professor - Graphic Design and Digital Media - Jeddah International College - Jeddah - Saudi Arabia, rhabuhasna@gmail.com.



Introduction

Arabic calligraphy has long been considered one of the highest forms of artistic expression in Arabic and Islamic art. Calligraphy is considered a holy practice (Zeyad, 2004), because it is used for writing the Qur'an, the holy book of Islam, and the unique way it expresses the identity of Islamic culture.

Traditional typefaces are more suitable for small size type. However, Zeyad (2004) proposes that the number and quality of typefaces created specifically for display purposes (e.g., commercial art, television, and advertisements) are insufficient, for the demands of the current Saudi industry, including advertising, graphic design and desktop publishing. In order to develop modern digital Arabic typefaces, one option is to modify traditional Arabic calligraphy to meet contemporary aesthetic preferences and to technically alter Arabic letterforms to meet current industrial requirements. Thus, this research aims to investigate the approaches followed by graphic designers to develop modern Arabic typefaces.

1. Aim and Objectives

This research aims to investigate the processes followed by graphic designers to create modern Arabic type designs inspired by Arabic calligraphy. In order to achieve this aim, the research objectives are as follows:

- To explore the styles graphic designers, draw inspiration from to generate modern Arabic typefaces.
- 2. To propose a set of guidelines to help Graphic designers develop modern Arabic type design from Arabic calligraphy.

2. Literature Review

3.1. Calligraphy

Sarkis (2011) argued that Arabic calligraphy is one of the highest achievements of Islamic art, noting over the centuries a plethora of diverse calligraphic styles have appeared across the Islamic and Arab world. Arabic writing is a delicate art form, identifiable by its diversity of styles, the skill and passion used in its execution, and the message it relates.

استخدام الخط العربي لإلهام تصاميم الخط العربي الحديث.........ربا حسن أبو حسنة ISSN(Online) 2523-2029, ISSN(Print) 1819-5229

Calligraphy is defined as: elegant writing art with created with a pencil or a brush on a paper or ideographic equipment arranging the spaces between the letters according to significant aesthetic and design rules.

Mohamed and Youssef (2014) argue that Arabic calligraphy comprises and integration of written language with geometry. The history of calligraphy, like much of the history of the arts, is cyclic in nature; a new writing style emerges, is developed and after time loses popularity and 'dies', only to be rediscovered and reinvented in a contemporary form.

3.2. Typography

Turgut (2013) defined typography as a dimension of art and design encompassing the use of writing to enhance meaning and one of the most effective tools to transfer feelings and ideas in graphic design. While, Mohamed and Youssef (2014) note that typography can be letter forms or single characters, words, shapes, or symbols; type positioning includes the choice of typefaces, point size, line length, line spacing, deciding the spaces between groups of and also deciding the space between pairs of letters.

According to Yadav (2014) the choice of typography is integral to successful expressive communication through typeface. Thus, typography has a dual function: to represent a concept, and to show a visual form, and a full understanding of typographic implementation will guide the designer in choosing a suitable typeface to effectively convey the intended message. Each typeface has its own unique aesthetic and expressive qualities, as evidenced by the visual features of its letterforms.

3.3. Characteristics and Features of Arabic writing

Mohamed and Youssef (2014) propose Arabic letters have the following features:

- 1) The Arabic alphabet contains twenty-eight letters.
- 2) It's a complex text language, with bi-directional script; letters are written from right to left in contrast to Latin words that are written left to right, but numbers are written from left to right.
- The Arabic writing system is a unified script and may contain up to four-forms of a single letter.
- 4) Many letters change their form depending on whether they appear alone (in isolation), or at the beginning, middle or end of the word.



استخدام الخط العربي لإلهام تصاميم الخط العربي الحديث..........ربا حسن أبو حسنة ISSN(Online) 2523-2029, ISSN(Print) 1819-5229

- Letters that change form are always connected in both hand-written and printed Arabic.
 Therefore, Arabic script is cursive, as in traditional English handwriting.
- 6) Only three long vowels are written.

Azmi and Alsaiari (2014) argue that Islam boosted the Arabic language because it was the language used to write the Qur'an. During the early period of Islam there were no rules for the drawing of letters in Arabic writing. Since Islam prohibits the depiction of human form, Islamic art was heavily influenced by decorative geometric patterns, and calligraphy, with the latter especially revered as it was the primary means for the preservation of the Qur'an. Although the art of calligraphy has often been dominated by men, there were also famous female calligraphers some of whom were known to have scribed the entire Qur'an.

Among the most notable master calligraphers are Ibn Muqla and Yaqut Al-Musta'simi. Al-Musta'simi is believed to be responsible for Arabic script reaching its peak. Arabic writing became a unique art form with specific features and rules that must be adhered to in order to satisfy the requirements of an Arabic calligrapher.

Azmi and Alsaiari (2014) propose several characteristics of and rules for Arabic script:

- 1) Cursivity: Arabic is only written in a cursive form generating four diverse forms for the same letter.
- 2) Ligatures: Arabic script is highly rich in ligatures. Some ligatures are compulsory while others are optional and exist only for aesthetic reasons, legibility or justification.
- 3) Diacritic Dots: these are a measurement unit marked by the stroke of the calligraphy pen. Certain letters are characterized by the presence, number and the positions of these dots which are also used as a measurement unit to order the dimensions and the metrics of glyphs.
- 4) Diacritic Signs: (or short vowels) are markings added above or below the letters to help in proper pronunciation of the text. The diacritic signs take different heights, not only with respect to basic glyphs but also according to other contextual elements.
- 5) Allographs: these are the different graphical forms a letter can have while keeping its place; initial, middle, final and isolated based on the neighboring letters and the presence of kashida.
- 6) Kashida: is a link between Arabic letters; it is not a separate character but a curvilinear connection with the prior letter mainly used for emphasis, legibility, aesthetics and

استخدام الخط العربي لإلهام تصاميم الخط العربي الحديث.......ربا حسن أبو حسنة ISSN(Online) 2523-2029, ISSN(Print) 1819-5229 2021

justification and like ligatures comes in diverse degrees. The Kashida elongation matrix, delineate the priorities and degrees to which a letter can be extended.

3.4. The uses of Arabic scripts

Saberi (2016) noted the many schools and styles developed over the history of calligraphy, based on local knowledge and preference. The Arabic scripts and their uses according to are:

- The Kufi script: first placed in vertical pages, it is characterized by its large size and rough vertical strokes that were often slanted to the right. The is Kufi script used in Quran, architectural decoration, textiles, carpets, ceramics, and metalwork.
- 2) The Naskh script: a cursive script, was designed to fulfill the requirement for a clear unambiguous alphabet. Naskh is used in writing manuscripts, ceramics, and tiles.
- The Thuluth script: one of the first cursive styles; created in the 7th century during the Thuluth, has a unique attribute. Sometimes the alphabet has joined letters with one letter cut off from the following one, and the style includes large and complex lettering movements and its own unique cursive flow. Thuluth is distinguished by its sophisticated flexibility and a remarkable artistic complexity. It is used in Quran, architecture, metalwork, ceramics, and manuscripts.
- 4) The Nastaliq script: has a more recent history as it was developed in Persia in the 16th century. The word Nastaliq combines the words Naskh and Taliq, Naskh and Taliq are Arabic words; the former means a copy while the latter means hanged or displayed. This script was used for the transcription of Persian poetry, epics, and other literary texts. It is also used in album pages, textiles, and carpets.
- 5) The Diwani script: created in Turkey by Housam Roumi (1520e1566); it has an Ottoman form rooted in the Shikasteh writing style (16th century to early 17th century). It was named Diwani because it was used in the Ottoman government (Diwan in Turkish) (Saberi, 2016; ;Ekhtiar and Moore, 2011).

3.6. Type Design Process

Abi Fares (2001) noted that the production of a font and the design of a typeface can be the result of individual or partnered effort, depending on the size and technological complexity. The inspirational starting point can come from any source and is unique to an individual designer.

استخدام الخط العربي لإلهام تصاميم الخط العربي الحديث............ربا حسن أبو حسنة ISSN(Online) 2523-2029, ISSN(Print) 1819-5229 حجلة الأكاديمي-العدد 100-السنة 2021

Whatever the final purpose of the type design, a visual rhythm is attempted based on the harmonious interaction between letterforms and the blank spaces that surround them.

Abdalla (2015) proposes constructivism as a design concept and inspiration source for Arabic typeface design, allowing designers to take from traditions and through constant transformation create simple forms through exemption or abstraction. These can be implemented as follows:

- 1) Creating forms acceptable to the spirit of the contemporary style.
- 2) Distinguishing amongst specific purposes.
- 3) Selecting the right shapes that deliver clear and simple recognizable features.
- 4) Contrasting the typographic treatments in order to emphasize the content.
- 5) Choosing a proper measurement scale for the diverse purposes.
- Creating harmonious balance between space and for visual resding, with recognizable structure and geometric organization.

4. Methodology

The researcher conducted a mixed method study to collect primary data through experimental and descriptive methods. The researcher analyzed 10 professionally designed typefaces; these are:

- 1) Hudhud font by Maha Akl.
- 2) Thuraya font by Kristyan Sarkis.
- 3) Greta Arabic font by Kristyan Sarkis.
- 4) Fedra Arabic font by Peter Bil'ak.
- 5) Mishmish font by Tarik Atrissi.
- 6) Muzakhraf font by Tarik Atrissi.
- 7) Arabic@Cooper by Tarik Atrissi.
- 8) Arabic Handwritten by Tarik Atrissi.
- 9) Jude font by Ruh Al-Alam.
- 10) Arabic Didot by Ruh Al-Alam.

The analysis is composed of the inspiration for the fonts, the styles used by designers to create the typefaces, and the uses of each font. Finally, the analysis will allow the



researcher reach a set of guidelines that help graphic designers to develop modern Arabic type design from Arabic calligraphy.

5. Font Analysis

5.1 Hudhud Font

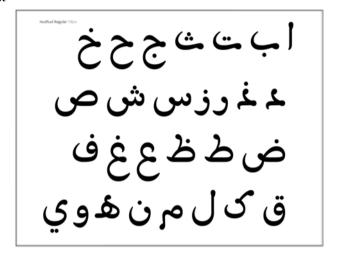


Figure 1: Hudhud Font Alphabet

Designer

Maha Akl, the designer of Hudhud typeface, specializes in Arabic type design and illustration based in Cairo, Egypt.

Font Analysis

1) Inspiration

Hudhud typeface is guided and inspired by the vast and diverse Arab and Islamic visual heritage and the natural world. It was originally designed to fill the need for a friendly Arabic typeface that harmonized with organic hand drawn illustrations, in terms of script and structure. The main inspiration for this font was Mohamed Abuqasim Al-Qandusi's style, perhaps the most distinctive calligraphic style (Akl, 2019).



Figure 2: Shaykh Muhammad b. al-Qasim al-Qandusi Script

The Hudhud font combines two font styles: Naskh and Maghribi. It adopted the expressiveness, playfulness and rounded nature from the Maghribi style. It has a wide calligraphic touch, leading to an increase in stroke thickness and contrast which exhibits the spirit of Al-Qandusi's calligraphy (Akl, 2019). The Naskh style gave the Hudhud font its simple structure and letter proportion along with the fluidity of overall text form. The author's opinion is that the Hudhud font distinguishes itself by integrating the round bold start of the stroke and the slender clean end in the same letter.



Figure 3: Hudhud Font Application



استخدام الخط العربي لإلهام تصاميم الخط العربي الحديث......ربا حسن أبو حسنة ISSN(Online) 2523-2029, ISSN(Print) 1819-5229

3) Uses

The Hudhud Font is used for children's books, comic books among other warm and friendly context (Akl, 2019). See figure 3 for Hudhud font application.

5.2 Thuraya Font

Figure 4: Thuraya Font Alphabet

Designer

The Thuraya font designer is Kristyan Sarkis, a Lebanese-born type and graphic designer living in the Netherlands. He co-founded the type foundry and design studio, TPTQ Arabic, together with Peter Bilak, in 2014.

Font Analysis

1) Inspiration

The Thuraya font was inspired by the Diwani style, a complex and unconventional style that may have discouraged digital exploration. Diwani which was developed in the late fifteenth century by Ibrahim Munif, and later modified by Turkish calligrapher Shaykh Hamdullah is a cursive script based on the Ta'liq style, with a less dramatically hanging baseline, and vertical and slanted letter connections. See figure 5.



Figure 5: Example of Diwani Script

The characteristics that define Thuraya as the completely curved baseline, the horizontally slanted letters and the extended character set including ligatures and alternates, crucial to the harmonious calligraphic flow and some letters connect vertically. The researcher sees that the font interpreted the Diwani style in a modern form and it was adapted digitally with harmony. Additionally, it has a balance between the vertical connections with dots and the horizontal slanted baseline with letters.

3) Uses

The font is mainly intended for lettering purposes, headlines, logotypes and short texts (Sarkis, 2011). See figure 6 for Thuraya font application.



Figure 6: Thuraya Font Application

5.3 Greta Arabic Font

Figure 7: Greta Arabic Font Alphabet

Designer

The Greta font was designed by Peter Bil'ak in 2012, while the Arabic version was designed by Kristyan Sarkis in 2015. (Sarkis.2012).

Font Analysis

1) Inspiration

Sarkis found inspiration from Greta font when considering design for Arabic newspaper typefaces. The Naskh calligraphic style and Greta Text Latin, are the central inspiration behind Greta Text Arabic conception

2) Style

The Greta Arabic font sits on the baseline creating a clear reading line, giving it the ability to respond well to text justification which is vital to newspaper typography. Like its Latin counterpart, the Arabic family (especially in the Light and Bold) has a strong character that makes it suitable for use in display sizes. Greta Arabic is available in 39 styles, and creates visions in Arabic type, and can be used for complex typographical needs in Arabic or Latin (Sarkis.2012). The author's finds this font to be close to the Naskh form with similar features. It is easily read, which makes it suitable for long scripts, and its variety makes it a strong font that can be widely used.

3) Uses

The Greta Text Arabic, is a modern type set intended for newspaper design, but its clear characteristics makes it appropriate for many other uses. See figure 8 for Greta Arabic font applications.



Figure 8: Greta Arabic Font Applications

5.4 Fedra Arabic Font

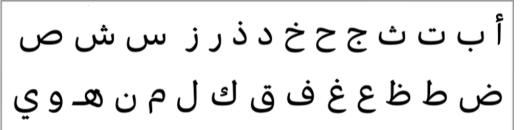


Figure 9: Fedra Arabic Font Alphabet

Designer

Peter Bil'ak designed Fedra Arabic in 2005, in cooperation with Tarek Atrissi. Bil'ak (2015) notes that in 2015, Bahman Eslami re-mastered all Fedra Arabic fonts under the direction of Kristyan Saris".

Font Analysis

1) Inspiration

Fedra Arabic is inspired by handwriting but combines the simplicity of written letterforms with the more traditionally used forms of printed book type. See figure 10 a collection of handwriting from different people.



Figure 10: Samples of Different Handwriting



Bil'ak's (2015) found Arabic handwriting in some ways very similar to Latin handwriting. He was able to create a highly readable font by isolating the key features needed to make individual characters recognizable. The result was Fedra Arabic, a dual-script typeface system for contemporary publishing of Latin and Arabic texts. Only the Latin characters can be serifed or not while Arabic glyphs have higher contrast between the thick and thin strokes, and more detailed end strokes. The 'Sans version has lower contrast of letterforms. The researcher's finds that the wide rounded bottoms of the letters make the typeface friendly and comfortable to the eye, which achieves the designers' aim, while the different strokes of the two variations add a unique feature to the Arabic font without losing the original characteristics of the design.

3) Uses

Fedra Arabic is suitable for publication design and packaging. See figure 11 for Fedra Arabic font logo application.



Figure 11: Fedra Arabic Font Application

5.5. Mish Mish Font




Figure 12: Mishmish Font Alphabet

Designer

Tarek Atrissi is a professional designer from Lebanon. He has experience with modern styles in Arabic type, and and is the administrator of a site dedicated to the development of Arabic fonts and modern Arabic calligraphy.

Font Analysis

1) Inspiration

Atrissi created the Mishmish font as acelebration of the Arabic Ruq'ah style, one of the most widely used Arabic calligraphic styles (figure 13), created by combining elements from Ta'liq and Dīwanī.



Figure 13: Example of Ruq'ah Script



The Mishmish font design is based on the traditional calligraphic style, yet is simplified without confluence and with a wide range of ligatures that add to the overall character of the font (Atrissi, 2019). The font is available in two styles: regular and poster. MishMish Regular is stronger with a more compact design and larger number of straight lines. Mishmish Poster is intended for use in larger sizes due to its high contrast and polished details and curves, which give it a more delicate and elegant appearance. The author's feels that the font adapted the Ruq'ah style in an attractive modern way; the filled letter counter and the thick strokes grant the font a bold yet simple and fluent design. Uses

Atrissi (2019) notes that the Mishmish typeface aims at creating a link between the popular street life vibe of this script style, and a higher graphic art form that provides designers with the potential to use this typeface in diverse design projects, such as branding, exhibition design, and publication / poster design. See figure 14 a poster with Mishmish font.



Figure 14: Mishmish Font Application

5.6. Muzakhraf Font

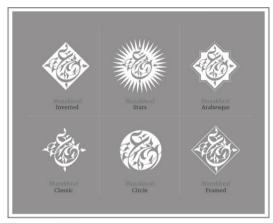


Figure 15: Muzakhraf Font Alphabet

Designer

The Muzakhraf typeface was designed by Tarek Atrissi.

Font Analysis

1) Inspiration

Atrissi (2017) proposes the Muzakhraf typeface is an Arabic display font that exhibits ornamental tradition that has always been present Arabic calligraphy. See figure 16.




Figure 16: Examples of Different Ornaments

Medlej (2015) asserts that there are no real rules for ornamentation itself. Some are classic to Islamic art and have been practiced for centuries, such as the patterns based on leaves, flowers, and vines called zakhrafa, and known as arabesque in the West and islimi in Turkey. Stylized surrealistic shapes are another motif in Islamic art, where they hint at the promise of a lush green paradise. Muzakhraf font includes all Arabic letters in isolated forms, each letter elegantly crafted surrounded by traditional ornamental forms. Muzakhraf typeface comes in 6 different styles, and each style consists of the 29 Arabic letters in a unique design. The 6 styles are Arabesque, Inverted, Classic, Circle, Framed and Stars. The researcher feels that the variations in font style and form have potential for use in a variety of projects and that they accurately represent Islamic culture in a modern form, in addition to depicting, arabesque art abstracted from the traditions of plant-based scroll ornament in the culture.

3) Uses

This typeface is ideal for creating logos with initials or texts that are based on specific letters such as monograms or wedding logos, but it is also very useful for branding or for creating packaging, graphic patterns, posters, tattoos or any visual language material. Muzakhraf typeface is also a great font to use in motion graphics or animations due to its nice mix of traditional calligraphic material combined with a very simple graphic framing of it.

See figure 17 packaging with Muzakhraf font.



Figure 17: Muzakhraf Font Application

5.7 Arabic@cooper Font

Figure 18: Arabic@Cooper Font Alphabet

Designer

Tarek Atrissi designed The Arabic@cooper typeface. This font is described as a one weight display font initially intended to be used for the large titles used in exhibitions (Atrissi ,2014).

Font Analysis

1) Inspiration

Arabic@cooper is the Arabic adaptation of the Cooper Latin font, designed in 1922 by Oswald Cooper; by the early 1900's German type designers had developed more expressive styles which led to the aesthetic that became dominated by Cooper Black (Heck, 2017).

2) Style

Arabic@cooper has a simple geometric form that compliments the calligraphic details expressed in the letter's forms and is harmonious and easy to read. The researcher's viewpoint is that the font celebrates the traditional Arabic calligraphy; however, it has a modern curved closed ending which gives it a solid form. Also, the combination between the thick strokes and thin edges adds a unique value to the font.

3) Uses

The Arabic@cooper font has been usually used by several high-profile institutions. It uses include the titles and exhibition panels in several renowned exhibitions as well as the logo design of the Qatar 2022 Supreme Committee organizing the FIFA World Cup in 2022 (Atrissi, 2014).





Figure 19: Arabic@Cooper Font Application

5.8 Arabic-Handwritten Font

ا ب ت ث ج ع غ د ذ ر ز س ش ص ض ط ظ ع غ ن مَ ك ل م ن هـ و ي

Figure 20: Arabic Handwritten Font Alphabet

Designer

Arabic-Handwritten Font is another design of Tarek Atrissi Design. The studio's typographic and cross-cultural approach to design has had significant influence on the Middle East's contemporary graphic design landscape.

Font Analysis

1) Inspiration

Atrissi (2014) describes Arabic Handwritten as a typeface that mimics Arabic casual handwriting. After the success of the Mathaf Script font, the custom typeface that was specially designed for the Arab Museum of Modern Art in Qatar, there was a great demand for a typeface similar in concept; the resulting design is a new scribble typeface inspired by the popular Mathaf type (figure 21).



Figure 21: Example of Mathaf Type

2) Style

This font is available in both small and large font sizes. The design was inspired by a Sharpie-like stroke written by hand, and was created to fill the market demand for a typeface that resembled handwritten notes. The font is available in three weights, Light, Regular and Bold. It supports the Latin and Arabic script and is ideal for bilingual uses such as Arabic-English or Arabic-French (Atrissi, 2014). The researcher observes that the font's random forms have an equal thickness which makes it looks like realistic handwriting, and the placement of the letters on the baseline gives a hint of fast written notes.

3) Uses

Atrissi (2014) proposes this font as ideal for usage in retail and corporate context, but it is also appropriate for use in any graphic or advertising material that demands handwritten Arabic typography. The Qatar 2022 FIFA world cup committee was one of the organizations that used the Arabic-Handwritten typeface in their marketing campaign. See figure 22 for Arabic Handwritten font application.





Figure 22: Arabic Handwritten Font Application

5.9. Jude Font



Figure 23: Jude Font Lettering

Designer

Ruh Al-Alam is an award-winning British artist and designer traditionally trained in Arabic calligraphy in Cairo, Egypt, who has worked across several disciplines ranging from traditional painting to digital interactive animations and videos. He was recently honored by the Crown Prince of Dubai for his contributions to art (Al-Alam, R., n.d.).

استخدام الخط العربي لإلهام تصاميم الخط العربي الحديث............ربا حسن أبو حسنة ISSN(Online) 2523-2029, ISSN(Print) 1819-5229 حجلة الأكاديمي-العدد 100-السنة 2021

Font Analysis

1) Inspiration

The Jude font borrows from classic Kufic, but also it has some influence from Diwani and Thuluth which can be seen in some letterforms. There are some specific characteristics inspired by the Maghrabi script as seen in the circular end strokes. It is also heavily influenced by modern type-design.

2) Style

Al-Alam argues that the font's unique characteristics are the thick ascenders that rapidly turn into curving wispy thin strokes. The researcher's opinion is that the font has extraordinary proportions in its letter forms and that it has adapted the Kufic script in an attractive modern way. The font's thick and thin contrast and the red color shows a rhythmic display that is suitable for many projects.

3) Uses

The Jude script was selected to best accompany the animated and dynamic modeling from Halima Aden during the 'Contemporary Muslim Fashions' photo shoot exhibition at de Young Museum in San Francisco. The final result is an amazing exposition of color and movement (figure 24). Also, the font is ideal for logos, posters and many other projects that require a unique calligraphic font.



Figure 24: Jude Font Application

5.10. Arabic Didot Font



Figure 25: Arabic Didot Lettering

Designer

Ruh Al-Alam also designed the Arabic Didot font.

Font Analysis

1) Inspiration

Al-Alam claims the Arabic Didot font is a preview of an experimental typeface designed in the classical Latin Didot style (figure 26) but merged with the tradition of Arabic calligraphy. According to Harvey (2016) the Didot typeface is characterized by increased stroke contrast, condensed structure, hairline strokes, vertical stress, and flat, un-bracketed serifs, and is thus a Neoclassical serif typeface.



Figure 26: Example of Didot Latin

Al-Alam (n.d), "the typeface features the striking contrast between the extremely thin hairlines and thick strokes." The researcher's observation is that the font adapted Didot successfully while creating its own divergent style. The combination of wide strokes and tender edges with circular dots makes it a friendly font display. However, it is a modern design with unique and new letters structure.

3) Uses: The Arabic Didot is suitable for design projects such as posters, logos, animation and more, in addition to bilingual purposes as the style transfers between Arabic and Latin letters. See figure 27 for Arabic Didot application.



Figure 27: Arabic Didot Application

6. Discussion

The main aim of this paper is to gain insight into the process used by graphic designers to create modern type designs inspired by Arabic calligraphy. The researcher found that there are some graphic designers, both Arab and non-Arab, who are producing modern Arabic fonts. The methodology was to choose ten fonts designed by professional graphic designers with modern features that suit the contemporary movement and then analyze them based on inspiration, style and uses.

The discussion highlights the importance of the designer's concept or inspiration behind creating the font because each font tells a different story. The designer should be able to transform letters into a design that speaks and expresses ideas. This requires the designer to know the characteristics of Arabic calligraphy and have the drawing or sketching skills to generate an outstanding design and turn it into digital font.

The analysis confirms that there are many sources for inspiration. One source is to be inspired by original Arabic scripts which is the case for most of the fonts. A second source is to adapt from Latin fonts. Additionally, fonts were inspired by Arabic calligraphy and by Islamic art; for example, the Muzakhraf font was inspired by ornaments and arabesque. Furthermore, some fonts were created by exploring new approaches such as taking inspiration from handwriting from different regions and cultures like the Fedra Arabic font. Some other fonts required in depth research to meet the desired aim.

The process of developing fonts inspired by original scripts included changing the weight and contrast to produce new contemporary forms that retain the same spirit. The adaptation process was to form Arabic letters from Latin letters taking the Arabic writing rules into consideration. The research suggests that to create a good design trial and error is required through sketching, reviewing the work of others, and gaining feedback from peers in order to reach the best result.

7. Conclusion

The first objective was to explore the styles abstracted from by graphic designers to generate modern Arabic typefaces; this was achieved through the font analysis.

The second objective was to propose a set of guidelines to help graphic designers develop modern Arabic type design from Arabic calligraphy. Thus, the researcher proposes the following set of guidelines:

- Determine the needed characteristic in the font and build a strong concept through related research;
- 2) Examine original Arabic scripts and choose the one most related to the concept;
- 3) Sketching: the designer should begin sketching new forms and developing his or her own style while adhering to the Arabic rules;
- 4) Finally, develop different weights and styles to develop a professional design and then customize it digitally.

استخدام الخط العربي لإلهام تصاميم الخط العربي الحديث.........ربا حسن أبو حسنة مجلة الأكاديم-العدد ISSN(Online) 2523-2029, ISSN(Print) 1819-5229

Moreover, future studies could examine Arabic calligraphy applications in order to generate designs that express the Arabic culture in a modern style. Also, it could be beneficial to explore Islamic art to enhance knowledge about this rich civilization as a source of inspiration. Furthermore, studies could consider the adaptation process from Arabic typefaces to Latin.

References:

- 1. AbiFarès, H. S. (2001). *Arabic Typography*. Saqi.
- 2. Abdalla, M., H., M., T., H. (2015). *Designing Arabic typefaces: Between modernity and tradition,* Global Journalon Humanites & Social Sciences. [Online]. 01, pp 549-557. Available from:http://www.world-education-center.org/index.php/pntsbs
- 3. Abi Feras, H.S. (2001) *Arabic Typography: a comprehensive sourcebook*. Al Saqi Books, London.
- 4. kl, M. (2019, September 18). *TPTQ Arabic: Somewhere Between Solid and Fluid Arabic by Maha Akl.* TPTQ Arabic. https://tptq-arabic.com/articles/somewhere_between_solid_and_fluid_arabic
- 5. Atrissi, T. (2014). *Arabic@cooper Arabic Typeface*. Tarek Atrissi Design. https://www.atrissi.com/arabiccooper-arabic-typeface/
- 6. Atrissi, T. (2017). *Arabic-Handwritten Typeface*. Tarek Atrissi Design. https://www.atrissi.com/arabiccooper-arabic-typeface/
- 7. Atrissi, T. (2019). *Mish Mish Font*. Tarek Atrissi Design. https://www.atrissi.com/mish-mish-font/
- 8. Al-Alam, R. (2019a). *Calligraphy/Typography*. Ruh Al-Alam.https://www.ruhalalam.com/design/
- 9. Azmi, A., & Alsaiari, A. (2014). A calligraphic based scheme to justify Arabic text improving readability and comprehension. Computers in Human Behavior's, 39, 177–186.
- Bilak, P. (2015). TPTQ Arabic: Peter Bil'ak. TPTQ Arabic. https://tptq-arabic.com/authors/peter_bilak
- 11. *Cooper Font Review Journal*. (2017). Font Review Journal. https://fontreviewjournal.com/cooper/
- 12. Department of Art Education. The Ohio State University, & Zeyad, S. (2004).

 Investigation of the Education and Practice of Calligraphy in Saudi Arabia. Department

- 13. Ekhtiar, M. D., & Moore, C. (2012). *Art of the Islamic World: A Resource for Educators* (Illustrated ed.). Metropolitan Museum of Art.
- 14. Harvey, A. (2018, June 21). *Didot Typeface Amanda Harvey*. Medium. https://medium.com/@redheadedmandy/didot-typeface-d38ee7c02c4c
- Medlej, J. (2015, June 3). Creative Arabic Calligraphy: Ornamentation and Symmetry.
 Design & Illustration Envato Tuts+. https://design.tutsplus.com/tutorials/creative-arabic-calligraphy-ornamentation-and-symmetry--cms-23784
- Mohamed, N., & Youssef, K. (2014). Utilization of Arabic Calligraphy to Promote the Arabic Identity in Packaging Designs. International Knowledge Sharing Platform, 19, 35–50. https://iiste.org/Journals/index.php/ADS/article/view/12789/0
- 17. *Nuqta Created by You, for You.* (2011). Https://Www.Nuqta.Com/What. https://www.nuqta.com/kb/arabic-calligraphy-type-design
- 18. Saberi, et. Al. (2015). Evaluating the legibility of decorative Arabic scripts for Sultan Alauddin mosque using an enhanced soft-computing hybrid algorithm. Computers in Human Behavior. 55. 10.1016/j.chb.2015.08.055.
- 19. The Drink of the People of Purity in Prayers upon the Chosen Prophet. (2014). Muhammadan Press.
- Typotheque: Arabic Calligraphy and Type Design by Kristyan Sarkis. (2011).
 Typotheque.
 https://www.typotheque.com/articles/arabic_calligraphy_and_type_design
- Turgut, Ö. P. ş. (2014). Calligraphic Forms in Contemporary Typographic Design. Procedia - Social and Behavioral Sciences, 122, 40–45.
 https://doi.org/10.1016/j.sbspro.2014.01.1300
- 22. TPTQ Arabic: The Influences of Greta Text Arabic by Kristyan Sarkis. (2012). TPTQ Arabic. https://tptq-arabic.com/articles/the_influences_of_greta_text_arabic
- 23. Yadav, P. (2014). *Typography as a Statement of Design*. International Ergonomics Conference HWWE, Guwahati, India.